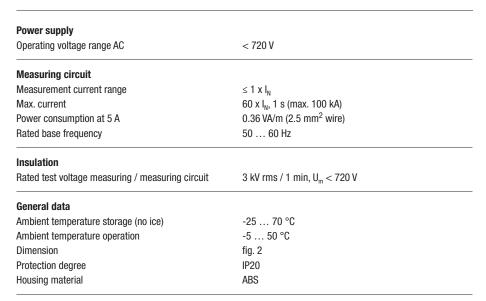
## MRE-CT314

## Current Transformer | up to 750 A / 5 A



## **Product reference**

						Α				
Description	Туре	100	150	200	250	300	400	500	600	750
Class 0.2s, power 2.5 VA	MRE-CT314/5A/2.5-0.2S		1	1	1					
Class 0.2s, power 5 VA	MRE-CT314/5A/5-0.2S					1	1	1	1	1
Class 0.5, power 2.5 VA	MRE-CT314/5A/2.5-0.5	1	1	1	1					
Class 0.5, power 5 VA	MRE-CT314/5A/5-0.5					1	✓	✓	✓	✓

Other transmission ratio on request. Please contact support@comatreleco.com.





fig. 1. Wiring diagram

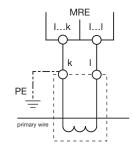
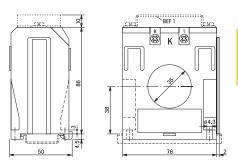


fig. 2. Dimension (mm)



## Standards and approvals

Standards IEC/EN 61869

Approvals **C E** 

<sup>&</sup>quot;..." list primary current to complete product references.



	Description	MRM11	MRM11R	MRM32	MRM32R	MRU11	MRU32	MV53	SSU34	SSU31	SSU33L	MRI11	MRI32	TSR19	ESU-D2R	CT515R	CT524R
Monitoring	One phase voltage monitoring	•	•			•		•									
	Three phase voltage monitoring			•	•		•		•		•						
	Four channel voltage measuring																
	DC Voltage monitoring	•	•	•	•	•	•										•
	One phase current monitoring	•	•									•					
	Three phase current monitoring			•	•								•				
	Four channel current measuring																
	DC current monitoring	•	•	•	•							•	•			•	
	Phase failure			•	•		•		•	•	•						
	Phase sequence monitoring			•	•		•		•	•	•						
	Phase angle monitoring / measuring*			•	•		•		•		•						
	Differential voltage monitoring / measuring*								•		•						
	Neutral failure monitoring								•		•						
	Frequency monitoring / measuring*	•	•	•	•	•	•		•		•	•	•				
	Apparent power monitoring / measuring*	•	•	•	•												
	Active power monitoring / measuring*	•	•	•	•												
F	Power factor monitoring / measuring*	•	•	•	•												
	Active energy measuring																
	THDI / THDU measuring																
	PTC monitoring													•			
	Earth failure monitoring														•		
Functions	Treshold "over" exceeded fig. 3.	•	•	•	•	•	•	•	•		•	•	•	•		•	•
	Theshold "under" exceeded fig. 4.	•	•	•	•	•	•	•	•	•	•	•	•	•	•	•	•
	"Inside" band entered fig. 2.	•	•	•	•	•	•					•	•			•	•
	"Outside" band entered fig. 1.	•	•	•	•	•	•					•	•			•	•
	Alarm on-delay	•	•	•	•	•	•	•	•		•	•	•		•	•	•
	Alarm off-delay	•	•	•	•	•	•	•				•	•				
	Latching alarm output function	•	•	•	•	•	•					•	•	•			
	Threshold selectable	•	•	•	•	•	•	•	•			•	•	•	•	•	•
	Threshold fixed									•	•			•			
Power supply	Supply isolated from measuring circuit	•	•	•	•	•	•					•	•	•	•		
	Supply from measure circuit							•	•	•	•					•	•
Mounting	DIN rail mounting	•	•	•	•	•	•	•	•			•	•		•		
	Housing according IEC/EN 43880 (electrical distribution mounting)	•	•	•	•	•	•	•				•	•				
	Plug-in (socket mounting)									•	•	•		•		•	•

